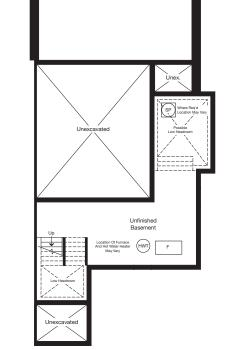
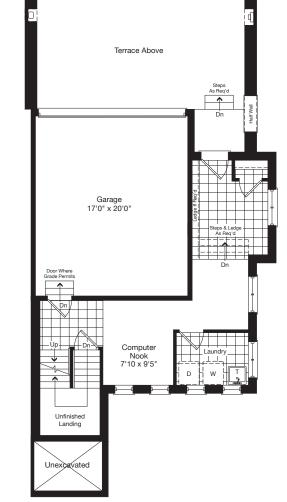


Elev. 'A' (Reverse) Corner

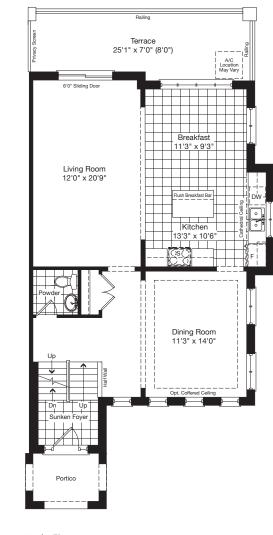


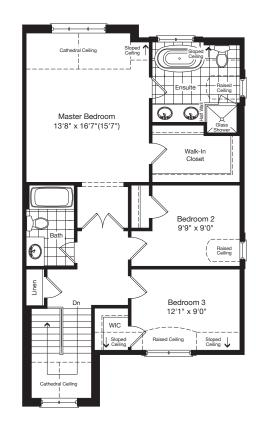


Basement Elev. 'A'



Ground Floor Elev. 'A' Main Floor Elev. 'A'





Upper Floor Elev. 'A'



Prices and specifications are subject to change without notice. E.&O.E. Window size and location may vary. Approx. location of furnace and water tank. Actual usable floor space may vary from the stated floor area. All stated dimensions are approximate. Materials, suppliers and upgrades may vary. Furniture shown is for illustrative purposes only and is not included. All renderings are artist's concept.

TE5 / 23-08